thermoscientific



Setting new standards in biological safety cabinets





Thermo Scientific biological safety cabinets are designed to maximize sample protection and user safety, with an emphasis on containment, comfort and convenience, all day, every day. For more than five decades we have been a pioneer and innovator of clean air technologies. Our global vision and experience have enabled us to continually provide the best application based solutions ideally suited for your requirements and working environment, with compliance to all major worldwide safety standards.



Precise self adjusting protection

Autonomous safety features maintain proper air flow and monitor critical conditions in real time without user interaction. This supports valuable research enabling our customers to focus where needed.



Simplified operation and ergonomics

Readily understandable graphical display provides the information you need, while the electronic sash with fully hinged opening enables easy access for supplies and equipment, and simplifies easy cleaning and disinfection.



Enhanced information management

Electronically collect key operational and performance data on the secure Thermo Scientific Connect and remotely monitor from anywhere, to evaluate your processes and accelerate your discoveries.

Smart technology offers optimal containment and energy efficiency

Autonomous safety features help ensure continuous accuracy that never takes a day off – providing optimal protection from contamination by compensating to match the way you work and your lab environment.

Sash Opening 200/250mm | SMARTFLOW Plus and DAVe Plus Password Protection | Auto Compensating UV | Efficient Design



Electronic front sash

With push button simplicity, the front window automatically positions itself at the opening mandated by regional regulation to help ensure proper working conditions. The sloped front window allows a fatigue free working position and has an aerosol-tight seal when closed.

200mm sash opening (standard)

Provides optimum balance of comfort plus efficiency.

250mm sash opening (optional)

Provides additional convenience for auick and safe movement of consumables.

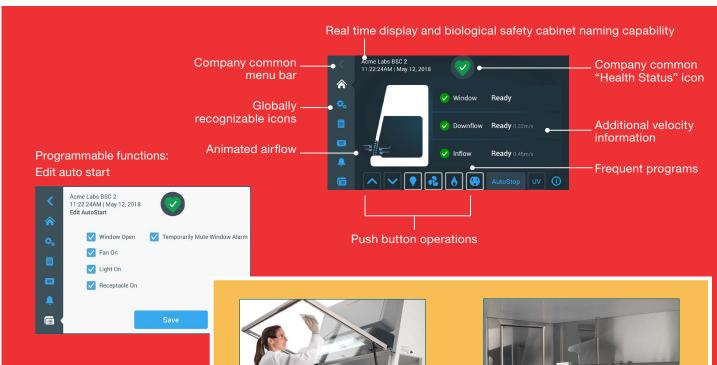
Simplified operation and ergonomics



Readily understandable graphical display provides the information you need, while the electronic sash with fully hinged opening enables easy access for supplies and equipment, and effortless cleaning and disinfection.

Helping ensure that the BSC is managing safety conditions autonomously, and is simple and intuitive to use allows our customers to fully focus on demanding applications and precision science.

Intuitive | Simple | Convenient



Smart Clean Plus

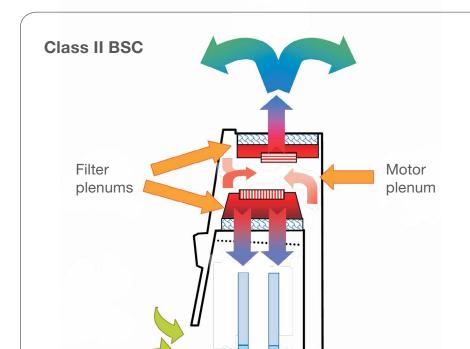
Fully opening front-hinged window design enables easy cleaning and disinfection with full access to the interior cabinet space.

Full opening also allows access to the biological safety cabinet for thorough cleaning and visible reach to all cabinet surfaces including rear wall.



316L Stainless steel interior (standard)

Most resistant to scratches and chemical attack in the user zone. All surfaces inside the Herasafe 2030i BSCare manufactured using 316L stainless steel. The finish is "brushed and sanded" which both reduces glare and offers better scratch resistance.





SmartFlow Plus

Proprietary design automatically compensates unique energy saving dual DC blower motors to help ensure the proper airflow rates no matter the loading condition of the protective HEPA filters. Unlike typical BSC's which rarely perform at the same levels day after day due to HEPA loading, and potential disruptions to airflow such as paper covering vent openings.

How does this work?

Independent intelligent DC motors for downflow and inflow monitor and control fan speed in real time to maintain balanced airflow during filter loading or temporary obstruction.

Exclusive to our BSCs, independent supply and exhaust blowers automatically balance both the downflow and inflow velocities to maintain both operator and sample protection.

DAVe Plus

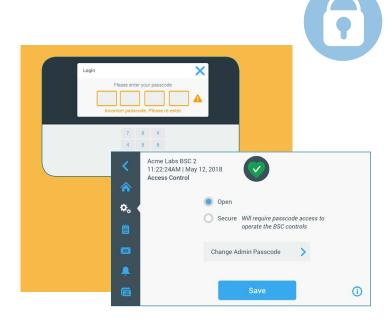
Our unique digital airflow verification system validates protection by monitoring airflow velocities with independent pressure sensors which detect and alert to any changes across the exhaust and downflow plenums.

How does this work?

By sensing pressure in the exit of the blowers, DAVePlus monitors airflow directly for the inflow and downflow in the Herasafe 2030i BSC to help ensure both personal and sample protection.

Controlled Passcode Access

For convenience, the BSC's can be configured via the user interface to operate in "open mode" or "secure mode" depending upon working preferences and lab environment. In secure mode, a selectable passcode must be entered to enable operation of the BSC's. In this way, different units utilized by different personnel for specific applications, may be controlled by providing a unique passcode to each, or the same code to all.



Self adjusting germicidal UV light intensity

For those who routinely employ UV germicidal light to their work surface at the end of the work day, we provide a time adjustable functionality to auto shut off the light at the desired interval to preserve bulb life. Our exclusive self-adjusting exposure capability enables reproducible germicidal effectiveness with every use, by helping to ensure performance at consistent levels to protect your important work.



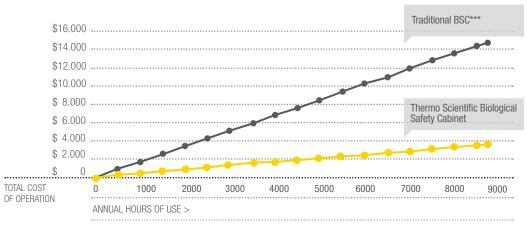
Energy efficient design

- Energy conserving dual DC motor design, generates less heat than older AC designs with double the usage lifetime and is digitally controllable for precision performance
- Stand-by mode automatically reduces blower speed to protect samples with reduced energy usage until you are ready to resume work

Optimizing total cost of operation

Thermo Scientific™ SMARTFLOW™ airflow compensation and balanced filters have led to safer BSCs that are easier to use and significantly less costly to operate.**

The more you use it, the more you save!



Costs, published in American Biotechnology Laboratory, September 2008.

^{**} Compared to previous models.

^{***} Comparison based on 15 year life of 1.2 m wide biological safety cabinets and 2011 average costs of energy and cooling in the EuroZone.

"Traditional BSC" estimates based on published product specifications for readily available BSCs using AC motor technology.

Innovative productivity enhancements simplify use, comfort and cleaning



Full color touch screen user interface – safety you can see

Our advanced yet simple to operate, graphic user interface is customer tested to provide easy navigation and convenient illustration of airflow safety and usage data to address any lingering user concerns about the cabinet functioning properly to protect them and their valuable samples. Performance details such as user interaction logs, errors and event logs are easily identified to drive continuous process improvement and reproducibility of results.





Standard Smartport

Provided as standard with every cabinet, Thermo Scientific™ SmartPort™ provides a clean and safe approach to incorporating vacuum tubing and cables through the side wall of the biological safety cabinet, for improved organization and work efficiency. The side wall plenum is under negative pressure preventing possibility of leakage in or out of the BSC during operation.

Customization

Options are available for the Herasafe and Maxisafe 2030i. We have vast experience in designing custom adaptations to our BSC's. We can design from scratch or provide frequently requested solutions.

Large interior work space/premium 316L non-corrosive stainless steel

Conveniently large interior workspace provides ample room for incorporation of instruments and process optimization devices including robotic arms. We utilize a "brushed and sanded" finish to provide maximum scratch resistance and non-reflective properties.

Padded armrests

Adjustable ergonomic armrests are provided with each unit to assure proper arm support to reduce strain during prolonged work periods while extending reach within the cabinet. Removable gel filled comfort pads are available as an option to enhance the user experience.

Interior LED lights

Visibility within the cabinet is enhanced with the use of bright, energy efficient lighting, reducing the potential for fatigue often experienced with use of standard fluorescent lighting.

Exclusive one touch start /stop function

Exclusive one touch auto start and stop function activates or deactivate all cabinet components efficiently, and is ready to use without lengthy wait times.

Smart Clean hinged front window

Our exclusive fully opening front hinged window design enables easy cleaning and full access to the cabinet interior work space for thorough cleaning/disinfection and incorporation of ancillary work tools and equipment as may be desired.



Enhanced information management with the convenience of connectivity



Most of the enhanced information provided by the touch screen interface can be remotely monitored and captured by web based or mobile app for subsequent analysis, minimizing the need for paper notebooks.

Standard USB data outputs

Enable export of data to external data systems if desired. A powered connection is included in the front panel to enable convenient accessory charging and accommodate future software update uploads.

Convenient event and alert messaging logs

Accessible in the user interface provide useful and important usage data and alert information for process optimization and maintenance.

Embedded connectivity

Ready for plug and play into the Thermo Scientific secure cloud system as desired. Enables simplified information sharing with colleagues and enhances productivity through performance monitoring from anywhere, anytime improving process control, reporting and asset management, with use of the exclusive free Thermo Scientific mobile app.

Future proof

The Herasafe and Maxisafe 2030i BSC has embedded capability to be connected to the Thermo Scientific Connect by wifi. When service is available, you can connect remotely via our app, to check the equipment status, and for alerts, alarms and the user log.

Triple Filter Biological Safety Cabinet

In addition to meeting the EN 12469 Standard for Class II Biological Safety Cabinets, the Maxisafe 2030i BSC with single piece worktops are independently tested and certified to DIN 12980 standard, which is "safety cabinets for handling cytotoxic substances".

This requires the highest personnel, product and environmental protection when working with CMR (carcinogenic, mutagenic or toxic to reproduction) compounds, including preparation of hazardous drugs in healthcare compounding pharmacies and facilities complying with USP <800>.

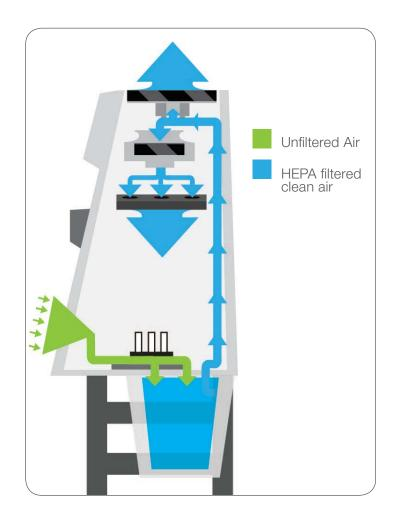
Outstanding Protection | Advanced Comfort Superior Performance



Note that the default configuration for our Triple Filter BSC provides a single piece indented worktop. Segmented worktops can be selected from the options table at configuration stage (but will not conform to DIN 12980).

Triple Filter BSC's offer:

- A minimum ISO Class 5 air quality in the work area
- 100,000x better filtration efficiency than regular class II biological safety cabinets with the use of a unique triple filter design
- Safe (bag in-bag out) filter change in the cabinet work area under negative pressure
- A more ergonomic and comfortable work environment than traditional isolators
- Easy clean system ideal for cleanroom/GMP installations
- Tested and certified to both EN 12469 and DIN 12980



New bridged primary filter aperture system

Our primary filter plenum now uses a bridge system improving rigidity and security. The new H14 HEPA cartridge filters have a positive location system, and antispill design to prevent liquid damage.



Easy and safe HEPA filter changes

The positive locating H14 HEPA filters under the work surface provide easy and safe HEPA filter changes under negative pressure.



New unique sealing system simplifies installation and testing.

Ordering Information								
Herasafe 2030i BSC			EN 12469				NSF/ANSI 4	19
Dimensions								_
Size/Internal width		m (ft)	0.9 (3)	1.2 (4)	1.5 (5)	1.8 (6)	1.2 (4)	1.8 (6)
External Dimension (Cabinet only)	epth	mm (in.)	800 (31.5)	800 (31.5)	800 (31.5)	800 (31.5)	800 (31.5)	800 (31.5)
W	vidth	mm (in.)	1000 (39.4)	1300 (51.2)	1600 (63.0)	1900 (74.8)	1300 (51.2)	1900 (74.8)
h	eight	mm (in.)	1536 (60.5)	1536 (60.5)	1536 (60.5)	1536 (60.5)	1536 (60.5)	1536 (60.5)
	epth	mm (in.)	465 (18.3)	465 (18.3)	465 (18.3)	465 (18.3)	465 (18.3)	465 (18.3)
(net, without air intake grill)	vidth	mm (in.)	900 (35.4)	1200 (47.2)	1500 (59.1)	1800 (70.9)	1200 (47.2)	1800 (70.9)
Shipping Dimension d	epth	mm (in.)	925 (36.4)	925 (36.4)	925 (36.4)	925 (36.4)	925 (36.4)	925 (36.4)
W	vidth	mm (in.)	1110 (43.7)	1410 (55.5)	1710 (67.3)	2010 (79.1)	1410 (55.5)	2010 (79.1)
h	eight	mm (in.)	1710 (67.3)	1710 (67.3)	1710 (67.3)	1710 (67.3)	1710 (67.3)	1710 (67.3)
Working height of front window		mm (in.)		20	00 (8)		25	50 (10)
Maximum window opening (for cleaning, loading/unloading)		mm (in.)	773 (30.4)	773 (30.4)	773 (30.4)	773 (30.4)	773 (30.4)	773 (30.4)
Work surface height		mm (in.)		750-950	(29.5-37.4)		750-950	(29.5-37.4)
Weight								
Net weight		kg (lbs)	170 (375)	200 (441)	230 (507)	280 (617)	200 (441)	280 (617)
Shipping weight		kg (lbs)	190 (419)	225 (496)	260 (573)	315 694)	225 (496)	315 694)
Max load capacity of one-piece work surface		kg (lbs)	50 (110)	50 (110)	50 (110)	50 (110)	50 (110)	50 (110)
Max load capacity of single segmented work s	surfaces	kg (lbs)	25 (55)	25 (55)	25 (55)	25 (55)	25 (55)	25 (55)
Electrical Data								
/oltage		V			230			120
Hertz		Hz		50	0/60			60
Protection class					1/	TP20		
Filter Specification								
Specification				H1	4 HEPA EN18	22, 99.995% I	MPPS	
Certifications								
Standard				EN	12469		NSF/	ANSI 49
Agency certified			TÜV *	TÜV	TÜV *	TÜV	NSF	
Certification LNE (France only)		Option		LNE				
Ergonomics and Utilities								1
Lighting intensity		lux (fc)	1000 (93)	929 (86)	1500 (139)	1418 (132)	850 (79)	1300 (121)
nterior outlets		pcs.	2 re	ar wall	4 rea	ar wall	2 rear wall	4 rear wall
Service valve ports		pcs.		2 on each sid	de + Smart Poi	rt	2 on each si	de + Smart P
Slope of front window		degree °			10			10
Herasafe 2030i Specifications								
Noise level (measured according to EN 12469) 200mm opening		dB (A)		57		57		
Noise level (EN units measured according to E NSF units measured according to NSF/ANSI 4 250mm opening				57	Ę	58	62	62
Power consumption (in normal operation, fans ights on) 200mm opening	on,	W/h	133	153	217	251		
Power consumption (in normal operation, Fans on, lights on) 250mm opening			155	175	240	300	180	316
Power consumption (in stand-by mode)		W/h	55	55	80	80	55	80
Normal heat output in operation mode non-vented) 200mm opening		W/h	133	153	217	251		
Normal heat output in operation mode non-vented) 250mm opening			155	175	240	300	180	316
Stand-by heat output (lights off, non-vented)		W/h	55	55	80	80	55	80
Size/Internal width		m (ft)	0.9 (3)	1.2 (4)	1.5 (5)	1.8 (6)	1.2 (4)	1.8 (6)
Exhaust Volumes								
Exhaust volume of cabinet 200mm opening		m3/h (cf/m)	296 (174)	395 (232)	493 (290)	592 (348)		
Exhaust volume of cabinet 250mm opening		m3/h (cf/m)	370 (218)	494 (291)	617 (363)	741 (436)	582 (342)	872 (513)
Exhaust volume, thimble ducting 200mm oper	ning	m3/h (cf/m)	385 (226)	513 (302)	641 (377)	770 (453)		
Exhaust volume, thimble ducting 250mm oper	ning	m3/h (cf/m)	481 (283)	642 (378)	802 (472)	963 (567)	756 (445)	1134 (667)
TÜV 00 availalala favrasaalala voitla 000 aasaa a					•			

^{*} TÜV GS available for models with 200mm access opening

Herasafe 2030i Ordering Information		EN 12469		NSF/ANSI 49			
Size/Internal width	m (ft)	0.9 (3)	1.2 (4)	1.5 (5)	1.8 (6)	1.2 (4)	1.8 (6)
200mm Sash with Cross Beam UV-C in side walls		51032328	51032329	51032330	51032331		
200mm Sash – no options included** (250mm/10" sash can be optioned)		51032324	51032325	51032326	51032327		
250mm (10") Sash with Cross Beam UV-C in side wasingle piece work tray and prep for 3x rear wall mour						51032334	51032335
250mm (10") Sash, indented single piece work tray						51032332	51032333
Window operating aperture 10" (250mm)	Option		5190)1247**		Sta	indard
Receptacle Options		·					

Country configurations are available to ensure correct line cord and internal receptacles are shipped with the cabinet. Standard version for EN12469 cabinets is Schuko, and for NSF cabinets is type B

Country version Switzerland	Option	51900300	
Country version UK	Option	51900303	
Country version Italy	Option	51900306	
Country version FR/B/CZ/SK/PL	Option	51900921	
Country version Australia	Option	51900449	
Country version Denmark	Option	51900481	
Country version China	Option	51900900	51900900 (230V)
Country version Israel	Option	51901255	
Country version India	Option	51901261	51901261 (230V)
Country version Argentina	Option		51900308 (230V)
Country version Chile	Option		51901259 (230V)
Country version Brazil	Option		51901260 (230V)
Country version Korea	Option		51901324 (230V)
Country version Hong Kong & SEA	Option		51901327 (230V)
Stand Ontions	·		

Stand Options

We recommend ordering a base stand to ensure a robust and stable installation of the BSC. All of our base stands have been tested with our units for stability and functionality. Choose between a fixed height, manually adjustable working height, or electrically adjustable working height. Please consider the total height of the room when choosing the right working height. Footrest and castor options are available for added convenience.

Fixed height stand charcoal grey Provides work height of 750mm	Acc.	50155665	50155666	50155667	50155668	50155666	50155668
Adjustable height stand charcoal grey Height of 680 - 880 mm	Acc.	50155688	50155689	50155690	50155691	50155689	50155691
Electric Adjustable Stand grey-white (RAL 9002)	Acc.	50117449	50109314	50117450	50109325	50109314	50109325
Footrest bar	Acc.	50051982	50051983	50051984	50051985	50051983	50051985
Castor-Set for Stand grey-white (4 pcs.) (RAL9002) Provides work height of 850 mm	Acc.		5010)9977		501	09977

Work Surface Options

You have the option to fully customize your new BSC to accommodate any work task. The standard EN cabinet includes our stainless steel segmented worktray for easy removal, autoclaving, and cleaning under the work surface. The standard NSF cabinet includes our stainless steel single piece indented worktray. To customize your work area, order the part number to remove the standard worktray and configure the cabinet as desired. All internal surfaces and worktrays are 316 SS.

Without table tops (negative price)		Option	51900651	51900652	51900653	51900654	51900652	51900654	
Flat worksurface module (150 mm)	KAM15	Acc.		5007	73666		500	50073666	
Flat worksurface module (300 mm)	KAM30	Acc.		5007		50072685			
Flat worksurface module (600 mm)	KAM60	Acc.	50073667				500	50073667	
Flat worksurface module (900 mm)	KAM90	Acc.		5007	76398		500	76398	
Lowered worksurface module (600 mm)	KAML60	Acc.	50073668				500	50073668	
Lowered worksurface module (900 mm)	KAML90	Acc.	50073669				500	73669	
Lowered worksurface module (1200 mm)	KAML120	Acc.	No		50073670		50073670		
Lowered worksurface module (1500 mm)	KAML150	Acc.	1	Vo	5007	73671	No	50073671	
Lowered worksurface module (1800 mm)	KAML180	Acc.		No		50078750	No	50078750	
Vibration dampened surface module with granite plate (300 mm)	KAMW30	Acc.		500	73757		500	50073757	
Vibration dampened surface module with granite plate (600 mm)	KAMW60	Acc.	50076162			500	76162		
3 liter mini-sink table top module	KAMS30	Acc.	50078875			500	78875		
Replacement armrests KAS 30 (Set of 2 armrests 316 SS)	KAS 30			5007	73663		500	73663	

Herasafe 2030i Ordering Information		EN 12469				NSF/ANSI 49		
Size/Internal width	m (ft)	0.9 (3)	1.2 (4)	1.5 (5)	1.8 (6)	1.2 (4)	1.8 (6)	
Padded armrest 316 SS (Set of 2 including gel inserts)	Acc.	50156438 50156438				56438		
Replacement gel pads for padded armrest (2 pcs.)	Acc.	50156437 50156437				56437		
Additional Filter Options								

Additional Filter Options

Additional exhaust HEPA filters (AEF) can be fitted to the top of the BSC to provide 99.9999975% cumulative exhaust filtration. Please note that AEF filters are not a requirement for recirculating BSC's, even in the UK, where BS5726 has been superceded by EN12469, since 2000. Additional exhaust carbon filters can be fitted on top of the BSC, but should only be used for traces of solvents being used as an adjunct to microbiological study.

Additional exhaust HEPA Filter, retro-fit	KAEF	Acc.	50078857	50073772		50078856		
Additional exhaust Carbon Filter, retro-fit	KAEFC	Acc.	50078783	50073773		50078784		
Grid filter set, G1 acc. To EN 779 (5 pcs)			50076846		50076921		50076846	50076921

UV Options

The UV control function is designed to preserve bulb life whilst monitoring constantly. The light is programmable via the user interface. This feature measures and tracks UV bulb use ensuring that the bulbs will not require excessive replacement due to premature and unnecessary degradation. Additionally by monitoring UV bulb age, the system auto-adjusts run time to ensure consistent sterilisation.

Cross beam UV-C light option in side walls includes protective cover			
Included in models: 51032328, 51032329, 51032330, 51032331	Standard	Standard (Cross Beam - in side walls)	
Available for models: 51032324, 51032325, 51032326, 51032327	Option	51900642 (Cross Beam - in side walls)	
Included in models: 51032334, 51032335	Standard		Standard (cross beam - in side walls)
Available for models: 51032332, 51032333	Option		51900642 (cross beam - in side walls)

Media Valves

Our standard BSCs feature a dual-side wall negative pressure design which allows the user to install service valves through the side access ports. We also offer factory-installed piping options on our premium units to connect utilities to the top of the BSC to conserve right to left exterior footprint.

Rear Wall Media Connections			
3 utility connectors prep (rear wall) Select rear wall service taps additionally	Option		
Available for models: 51032324, 51032325, 51032326, 51032327	Option	51901251 (G3/8")	
ncluded in models: 51032328, 51032329, 51032330, 51032331	Standard		Included
Available for models: 51032332, 51032333	Option		51901252 (NPT3/8")
Rear Wall Service Taps/Media Valves (supplies ar	e connected above	BSC)	
Combustible gas tap for rear wall	Acc.	50068235	50068235
Non-combustible gas tap for rear wall	Acc.	50068234	50068234
Vater tap for rear wall	Acc.	50068233	50068233
acuum tap for rear wall	Acc.	50068232	50068232
Side Wall Service Taps/Media Valves/Lead Throu	ghs		
Combustible gas tap for side wall	Acc.	50046015	50046015
Non-combustible gas tap for side wall	Acc.	50045959	50045959
Vater tap for side wall	Acc.	50044679	50044679
/acuum tap for side wall	Acc.	50044678	50044678
Hose connection for side wall, hose dia. 10-13mm	Acc.	50059017	50059017
Hose connection for side wall, hose dia. 3mm	Acc.	50076408	50076408
Hose connection for side wall, hose dia. 6/3mm	Acc.	5006668	50066668
Solenoid Valve (should be quoted with combustib	le gas G3/8 connect	ion	
Solenoid valve for combustible gas tap	Acc.	50074905	50074905
Exhaust Duct Connection Kits	,		
IEDA filtarra ela a arrastiala afterarraina carrialea anal la			

HEPA filters do a great job of trapping particles and biohazards, but they do not trap gases and toxic chemicals that may be used as an adjunct to microbiological studies. In these applications, it is important to select an exhaust duct transition to route exhaust air out of the laboratory to the external environment. We offer two different connections that can be installed in three different ways, depending upon facility requirements.

Thimble Duct Exhaust Transition (Connection diameter 200mm/8")	KTD	Acc.	50078796	50073770	50078795	50073770	50078795
Direct Duct Exhaust Transition with anti blowback valve (Connection diameter 200mm/8")	KDD	Acc.	50078791	50073771	50078790		

Herasafe 2030i BSC			EN 12469	EN 12469			NSF/ANSI 49	
Size/Internal width		m (ft)	0.9 (3)	1.2 (4)	1.5 (5)	1.8 (6)	1.2 (4)	1.8 (6)
User Convenience Options								
We offer unique customer installed accesso	ries to help	organize your	workspace a	nd free up val	uable space ir	nside and arou	und the BSC.	
Hanging bar with set of 6 hooks	IVB 6 6	Acc.	50073943		No		No	
Hanging bar with set of 12 hooks	IVB 10 12	Acc.	No		50073944		50073944	
Utility basket to be used with hanging bar	KB	Acc.	50078900 50078900				78900	
2 utility baskets incl. additional hanging bar	KBB	Acc.		5007	'8901		500	78901

Ordering Information

Herasafe 2030i BSC		
Additional topboxes for fumigation	Cat. No.	m (ft)
	KSF9	Acc.
KSF frame fixed to top of each recirc cabinet to accept the relevant topbox for fumigation. Brackets are fitted to side of frame to allow the use of speed clamps. Height = 50mm	KSF12/15	Acc.
need to didd of marrie to allow the add of oppose stamps. Holgitt – comm	KSF18	Acc.
KSNB topbox for use with Hydrogen Peroxide fumigation. Speed clamps allow for fixture	KSNB9	Acc.
o a KSF frame. The 35mm hole will accept a Steris OR Bioquell outlet camlock fitting.	KSNB-12/15	Acc.
Height = 110mm with gasket.	KSNB-18	Acc.
KS-EVBOX for use with formonia system and formaldehyde. Speed clamps allow it to be clampe	KS-EVBOX-9	Acc.
KSF frame, while the 2 threaded holes accept the ABEKP3 charcol filters. This box can only be used if	KS-EVBOX-12/15	Acc.
he formaldehyde is being neutralized with ammonia after fumigation. Height = 110mm with gasket.	KS-EVBOX-18	Acc.
KSDB for use with formaldehyde fumigation only. Speed clamps allow for fixture to a KSP frame. This	KS9DB160	Acc.
op box is supplied with a 3m flexi trunking which allows you to vent formaldehyde out into another exhausted application to purge fumes from cabinet.	KS12DB160	Acc.
Side exit only. Height = 190mm with gasket.	KS18DB160	Acc.
KSP(FD) For use with formaldehyde fumigation. Fixes to a KSF frame. Supplied with a	KSP(FD)-9	Acc.
Bm flexi trunking which allows venting of fumes to an exhausted application. Top exit	KSP(FD)-12/15	Acc.
only. Height = 50mm (Frame).	KSP(FD)-18	Acc.
ABEKP3 charcoal filters screw into KS-EVBOX. Pack comprises of 3 filters.	ABEKP3	Acc.

Ordering	Information
----------	-------------

Maxisafe 2030i BSC			EN 12469 &	DIN12980		
Dimensions						
Size/Internal width		m (ft)	0.9 (3)	1.2 (4)	1.5 (5)	1.8 (6)
200mm Sash with Cross Beam UV-C in side walls			51032715	51032716	51032717	51032718
200mm Sash – no options included**			51032711	51032712	51032713	51032714
External Dimension (Cabinet only)	depth	mm (in.)	870 (34.3)	870 (34.3)	870 (34.3)	870 (34.3)
	width	mm (in.)	1000 (39.4)	1300 (51.2)	1600 (63.0)	1900 (74.8)
	height	mm (in.)	1536 (60.5)	1536 (60.5)	1536 (60.5)	1536 (60.5)
Usable Work Surface	depth	mm (in.)	465 (18.3)	465 (18.3)	465 (18.3)	465 (18.3)
(net, without air intake grill)	width	mm (in.)	900 (35.4)	1200 (47.2)	1500 (59.1)	1800 (70.9)
Shipping Dimension	depth	mm (in.)	970 (38.2)	970 (38.2)	970 (38.2)	970 (38.2)
	width	mm (in.)	1305 (51.4)	1605 (63.2)	1905 (75.0)	2205 (86.8)
	height	mm (in.)	1750 (68.9)	1750 (68.9)	1750 (68.9)	1750 (68.9)
Working height of front window		mm (in.)		20	0 (8)	
Maximum window opening (for cleaning, loading/unloading)		mm (in.)	773 (30.4)	773 (30.4)	773 (30.4)	773 (30.4)
Work surface height		mm (in.)		750-950	(29.5-37.4)	
Weight						
Net weight		kg (lbs)	170 (375)	200 (441)	230 (507)	280 (617)
Shipping weight		kg (lbs)	200 (441)	235 (518)	275 (606)	330 (728)
Max load capacity of one-piece work surface		kg (lbs)	50 (110)	50 (110)	50 (110)	50 (110)
Max load capacity of single segmented work surfaces (per 30cm s	egment)	kg (lbs)	25 (55)	25 (55)	25 (55)	25 (55)
Electrical Data						
Voltage		V		230 (ехсер	t NA option*)	
Hertz		Hz		50)/60	
Protection class				1/I	P20	

Maxisafe 2030i BSC			EN 12469 8	DIN12980		
Dimensions			CN 12409 C			
Size/Internal width		m (ft)	0.9 (3)	1.2 (4)	1.5 (5)	1.8 (6)
Filter Specification		()	0.0 (0)	(.)	(5)	1.10 (0)
Specification			H1	4 HEPA FN18	22, 99.995% N	/IPPS
Certifications				111217(2110)	LL, 00.000701	,,, , , , , , , , , , , , , , , , , ,
Standard				FN 12469	& DIN 12980	
Agency certified			TÜV *	TÜV	TÜV *	TÜV
Certification LNE (France only) Available late 2018		Option	100	LNE	100	100
Ergonomics and Utilities		Ориоп		LINE		
		lux (fo)	1000 (93)	929 (86)	1500 (139)	1418 (132
ighting intensity nterior outlets		lux (fc)	. ,	ear wall	. ,	1416 (132 ar wall
		pcs.	216			
Service valve ports		pcs.		2 On each sid	de + Smart Po	r L
Slope of front window		degree °			10	
Herasafe 2030i Specifications		JD (A)		150	150	
Noise level (measured according to EN 12469)		dB (A)	57	59	59	
Power consumption (in normal operation, fans on, lights on)		W/h	230	240	390	390
Power consumption (in night set back mode if available, lights off)		W/h	55	55	80	80
Normal heat output in operation mode (non-vented)		W/h	230	240	390	390
Reduced Flow Heat Output (lights off, non-vented)		W/h	55	1	80	T
Exhaust volume of cabinet		m3/h (cf/m)	296 (174)	395 (232)	493 (290)	592 (348)
Exhaust volume, thimble ducting		m3/h (cf/m)	385 (226)	513 (302)	641 (377)	770 (453)
Size/Internal width		m (ft)	0.9 (3)	1.2 (4)	1.5 (5)	1.8 (6)
Receptical Orders						
Country configurations are available to ensure correct line cord and other country version is specified	d internal recept	tacles are shipp	oed with the o	cabinet. Stand	ard version is	Schuko if n
Country Version Switzerland		Option		519	00300	
Country Version UK		Option		519	00303	
Country Version Italy		Option		519	00306	
Country Version FR/B/CZ/SK/PL		Option		519	00921	
Country Version Australia		Option		519	00449	
Country Version Denmark		Option		519	00481	
Country Version China		Option		519	00900	
Country Version Israel		Option		519	01255	
Country Version India		Option		519	01261	
Country Version USA (NA 120V*)		Option		519	01281	
Country Version Argentina		Option			00308	
Country Version Chile		Option			01259	
Country Version Brazil		Option			01260	
A height adjustable stand is included with the Triple Filter BSC prov			680mm-880			
	viding Working i	g.nc 200110011				
Nork Surface Options You have the option to fully customize your new BSC to accommod worktray for easy removal, autoclaving, and cleaning under the worldented worktray. To customize your work area, order the part nurnternal surfaces and worktrays are 316 SS.	date any work ta rk surface. The	ask. The stand standard NSF	cabinet includ	des our stainle	ess steel single	piece
Work Surface Options You have the option to fully customize your new BSC to accommod worktray for easy removal, autoclaving, and cleaning under the wordented worktray. To customize your work area, order the part nurnternal surfaces and worktrays are 316 SS.	date any work ta rk surface. The	ask. The stand standard NSF	cabinet includ	des our stainle	ess steel single	piece sired. All
Vork Surface Options You have the option to fully customize your new BSC to accommod worktray for easy removal, autoclaving, and cleaning under the wordented worktray. To customize your work area, order the part numbernal surfaces and worktrays are 316 SS. without table tops (negative price)	date any work ta rk surface. The	ask. The stand standard NSF the standard v	cabinet include worktray and	des our stainle configure the	ess steel single cabinet as des	piece sired. All
Work Surface Options You have the option to fully customize your new BSC to accommod worktray for easy removal, autoclaving, and cleaning under the worndented worktray. To customize your work area, order the part nurnternal surfaces and worktrays are 316 SS. without table tops (negative price) Flat Worksurface module (150 mm)	date any work ta rk surface. The mber to remove	ask. The stand standard NSF the standard v	cabinet include worktray and	des our stainle configure the 51900652 500	ess steel single cabinet as des 51900653	piece sired. All
Vork Surface Options You have the option to fully customize your new BSC to accommod worktray for easy removal, autoclaving, and cleaning under the worndented worktray. To customize your work area, order the part numerical surfaces and worktrays are 316 SS. Without table tops (negative price) Flat Worksurface module (150 mm) Flat Worksurface module (300 mm)	date any work ta rk surface. The mber to remove KAM15	ask. The stand standard NSF the standard v Option Acc.	cabinet include worktray and	des our stainle configure the 51900652 500	ess steel single cabinet as des 51900653	piece sired. All
Work Surface Options You have the option to fully customize your new BSC to accommod vorktray for easy removal, autoclaving, and cleaning under the worn indented worktray. To customize your work area, order the part number and surfaces and worktrays are 316 SS. Without table tops (negative price) Flat Worksurface module (150 mm) Flat Worksurface module (300 mm)	date any work to rk surface. The mber to remove KAM15 KAM30	ask. The stand standard NSF the standard volume Option Acc.	cabinet include worktray and	des our stainle configure the 51900652 500 500	ess steel single cabinet as des 51900653 173666 172685	piece sired. All
Work Surface Options You have the option to fully customize your new BSC to accommod worktray for easy removal, autoclaving, and cleaning under the work of the worktray. To customize your work area, order the part number of the surfaces and worktrays are 316 SS. Without table tops (negative price) Flat Worksurface module (150 mm) Flat Worksurface module (300 mm) Flat Worksurface module (600 mm)	date any work to rk surface. The mber to remove KAM15 KAM30 KAM60	ask. The stand standard NSF the standard NOF Option Acc. Acc. Acc.	cabinet include worktray and	des our stainle configure the 51900652 500 500 500	ess steel single cabinet as des 51900653 073666 072685 073667 076398	piece sired. All
Work Surface Options You have the option to fully customize your new BSC to accommod yorktray for easy removal, autoclaving, and cleaning under the work dended worktray. To customize your work area, order the part nurnternal surfaces and worktrays are 316 SS. Without table tops (negative price) Flat Worksurface module (150 mm) Flat Worksurface module (300 mm) Flat Worksurface module (600 mm) Flat Worksurface module (900 mm) Indented Worksurface module (600 mm)	date any work to rk surface. The mber to remove KAM15 KAM30 KAM60 KAM90	ask. The stand standard NSF the standard NSF Option Acc. Acc. Acc. Acc.	cabinet include worktray and	51900652 500 500 500 500 500	ess steel single cabinet as des 51900653 073666 072685 073667	piece sired. All
Vork Surface Options You have the option to fully customize your new BSC to accommod vorktray for easy removal, autoclaving, and cleaning under the worn indented worktray. To customize your work area, order the part number and surfaces and worktrays are 316 SS. Without table tops (negative price) Flat Worksurface module (150 mm) Flat Worksurface module (300 mm) Flat Worksurface module (600 mm) Flat Worksurface module (600 mm) Indented Worksurface module (900 mm) Indented Worksurface module (900 mm)	date any work to rk surface. The mber to remove KAM15 KAM30 KAM60 KAM90 KAML60 KAML90	ask. The stand standard NSF the standard NSF of the standard NSF o	cabinet include worktray and 51900651	51900652 500 500 500 500 500	ss steel single cabinet as des 51900653 173666 172685 173667 176398 173668	piece sired. All
Nork Surface Options You have the option to fully customize your new BSC to accommod worktray for easy removal, autoclaving, and cleaning under the worldented worktray. To customize your work area, order the part nur	date any work to rk surface. The mber to remove KAM15 KAM30 KAM60 KAM90 KAML60	ask. The stand standard NSF the standard NSF Option Acc. Acc. Acc. Acc. Acc.	cabinet include worktray and 51900651	51900652 500 500 500 500 500	ss steel single cabinet as des 51900653 173666 173667 176398 173669 50073670	piece

Maxisafe 2030i BSC			EN 12469	& DIN12980		
Dimensions						
Size/Internal width		m (ft)	0.9 (3)	1.2 (4)	1.5 (5)	1.8 (6)
Vibration dampened surface module with granite plate (300 mm)	KAMW30	Acc.		50	073757	'
Vibration dampened surface module with granite plate (600 mm)	KAMW60	Acc.		50	076162	
3 liter mini-sink table top module	KAMS30	Acc.		50	078875	
Replacement armrests KAS 30 (Set of 2 arm rests 316 SS)	KAS 30		50073663			
Padded armrest 316 SS (Set of 2 including gel inserts)		Acc.		50	156438	
Replacement gel pads for padded armrest (2 pcs.)		Acc.		50	156437	
UV Options						
The UV control function is designed to preserve bulb life whilst mon measures and tracks UV bulb use ensuring that the bulbs will not re Additionally by monitoring UV bulb age, the system auto-adjusts rur	equire excessiventime to ensure	e replacemer	nt due to pren			
Cross beam UV-C light option is side walls)includes protective cove	er —————		_			
ncluded in models: 51032715, 51032716, 51032717, 51032718		Standard		andard (Cross		
Available for models: 51032711, 51032712, 51032713, 51032714		Option	519	900642 (Cross	Beam - in S	de Walls)
Modia Valvas						
Media Valves	an which allow	e the user to i	netall convice	valves through	a the side acc	oce porte
Media Valves Our standard BSCs feature a dual-side wall negative pressure desig also offer factory-installed piping options on our premium units to co						
Our standard BSCs feature a dual-side wall negative pressure desig						
Our standard BSCs feature a dual-side wall negative pressure designalso offer factory-installed piping options on our premium units to co	onnect utilities					
Our standard BSCs feature a dual-side wall negative pressure designalso offer factory-installed piping options on our premium units to correct Wall Media Connections	onnect utilities	to the top of		onserve right to		
Our standard BSCs feature a dual-side wall negative pressure designals offer factory-installed piping options on our premium units to concern wall Media Connections 3 Utility Connectors prep (rear wall)-Select rear wall service taps addressed in the connectors of	onnect utilities	to the top of to		onserve right to	o left exterior	
Our standard BSCs feature a dual-side wall negative pressure designals of fer factory-installed piping options on our premium units to concern wall Media Connections 3 Utility Connectors prep (rear wall)-Select rear wall service taps ad Available for models: 51032711, 51032712, 51032713, 51032714	onnect utilities	Option Option		onserve right to	o left exterior	
Our standard BSCs feature a dual-side wall negative pressure designals of offer factory-installed piping options on our premium units to confer wall Media Connections 3 Utility Connectors prep (rear wall)-Select rear wall service taps advailable for models: 51032711, 51032712, 51032713, 51032714 ncluded in models: 51032716, 51032717, 51032718, 51032719	onnect utilities	Option Option Standard		onserve right to	251 (G3/8")	
Our standard BSCs feature a dual-side wall negative pressure designals of fer factory-installed piping options on our premium units to confer factory-installed piping options on our premium units to confer wall Media Connections 3 Utility Connectors prep (rear wall)-Select rear wall service taps ad Available for models: 51032711, 51032712, 51032713, 51032714 Included in models: 51032716, 51032717, 51032718, 51032719 Available for USA country versions	onnect utilities	Option Option Standard		519012 51901	251 (G3/8")	
Our standard BSCs feature a dual-side wall negative pressure designals of offer factory-installed piping options on our premium units to confer factory-installed piping options on our premium units to confer wall Media Connections 3 Utility Connectors prep (rear wall)-Select rear wall service taps addividual for models: 51032711, 51032712, 51032713, 51032714 Included in models: 51032716, 51032717, 51032718, 51032719 Available for USA country versions Rear Wall Service Taps/Media Valves (supplies are connected)	onnect utilities	Option Option Standard Option		51901 51901 51901	251 (G3/8") 252 (NPT3/8)	
Our standard BSCs feature a dual-side wall negative pressure designals of offer factory-installed piping options on our premium units to confer factory-installed piping options on our premium units to confer wall Media Connections 3 Utility Connectors prep (rear wall)-Select rear wall service taps addividual for models: 51032711, 51032712, 51032713, 51032714 1 Included in models: 51032716, 51032717, 51032718, 51032719 1 Available for USA country versions 1 Rear Wall Service Taps/Media Valves (supplies are connected Combustible Gas Tap for rear wall	onnect utilities	Option Option Standard Option Acc.		51901 51901 519012 50	251 (G3/8") 252 (NPT3/8)	
Our standard BSCs feature a dual-side wall negative pressure designals of offer factory-installed piping options on our premium units to confer factory-installed piping options on our premium units to confer factory-installed piping options on our premium units to confer wall Media Connections 3 Utility Connectors prep (rear wall)-Select rear wall service taps and Available for models: 51032711, 51032712, 51032713, 51032714 Included in models: 51032716, 51032717, 51032718, 51032719 Available for USA country versions Rear Wall Service Taps/Media Valves (supplies are connected Combustible Gas Tap for rear wall Non-combustible Gas Tap for rear wall	onnect utilities	Option Option Standard Option Acc. Acc.		51901 51901 519012 50	251 (G3/8") 252 (NPT3/8) 068235	
Our standard BSCs feature a dual-side wall negative pressure designals of fer factory-installed piping options on our premium units to confer factory-installed piping options on our premium units to confer factory-installed piping options on our premium units to confer factory-installed piping options on our premium units to confer factory-installed Connections 3 Utility Connectors prep (rear wall)-Select rear wall service taps and Available for models: 51032711, 51032712, 51032713, 51032714 Included in models: 51032716, 51032717, 51032718, 51032719 Available for USA country versions Rear Wall Service Taps/Media Valves (supplies are connected Combustible Gas Tap for rear wall Non-combustible Gas Tap for rear wall Water Tap for rear wall	onnect utilities	Option Option Standard Option Acc. Acc.		51901 51901 519012 50	251 (G3/8") 252 (NPT3/8) 252 (NPT3/8) 068235 068234	
Our standard BSCs feature a dual-side wall negative pressure designals of offer factory-installed piping options on our premium units to concern wall Media Connections 3 Utility Connectors prep (rear wall)-Select rear wall service taps addivided in models: 51032711, 51032712, 51032713, 51032714 Included in models: 51032716, 51032717, 51032718, 51032719 Available for USA country versions Rear Wall Service Taps/Media Valves (supplies are connected Combustible Gas Tap for rear wall Non-combustible Gas Tap for rear wall Water Tap for rear wall	onnect utilities	Option Option Standard Option Acc. Acc.		51901 51901 519012 50 50	251 (G3/8") 252 (NPT3/8) 252 (NPT3/8) 068235 068234	
Our standard BSCs feature a dual-side wall negative pressure designals of offer factory-installed piping options on our premium units to confer factory-installed piping options on our premium units to confer factory-installed piping options on our premium units to confer factory-installed piping options on our premium units to confer factory-installed Connections 3 Utility Connectors prep (rear wall)-Select rear wall service taps and Available for models: 51032711, 51032712, 51032713, 51032714 Included in models: 51032716, 51032717, 51032718, 51032719 Available for USA country versions Rear Wall Service Taps/Media Valves (supplies are connected Combustible Gas Tap for rear wall Non-combustible Gas Tap for rear wall Water Tap for rear wall Vacuum Tap for rear wall Side Wall Service Taps/Media Valves/Lead Throughs	onnect utilities	Option Option Standard Option Acc. Acc. Acc. Acc.		51901 51901 519012 50 50	251 (G3/8") 252 (NPT3/8) 252 (NPT3/8) 068235 068234 068233	
Our standard BSCs feature a dual-side wall negative pressure designals of offer factory-installed piping options on our premium units to confer factory-installed piping options on our premium units to confer factory-installed piping options on our premium units to confer factory-installed piping options on our premium units to confer factory-installed Connections 3 Utility Connectors prep (rear wall)-Select rear wall service taps and Available for models: 51032711, 51032712, 51032713, 51032714 Included in models: 51032716, 51032717, 51032718, 51032719 Available for USA country versions Rear Wall Service Taps/Media Valves (supplies are connected Combustible Gas Tap for rear wall Non-combustible Gas Tap for rear wall Vacuum Tap for rear wall Side Wall Service Taps/Media Valves/Lead Throughs Combustible Gas Tap for side wall	onnect utilities	Option Option Standard Option Acc. Acc. Acc. Acc.		51901 51901 519012 50 50 50	251 (G3/8") 252 (NPT3/8) 252 (NPT3/8) 268235 268234 268233 268232	
Our standard BSCs feature a dual-side wall negative pressure designals of fer factory-installed piping options on our premium units to confer factory-installed piping options on our premium units to confer factory-installed piping options on our premium units to confer factory-installed piping options on our premium units to confer factory-installed piping options on our premium units to confer factory-installed for work of the confer factor of the confer factory-installed fa	onnect utilities	Option Option Standard Option Acc. Acc. Acc. Acc. Acc.		519012 519012 50 50 50 50 50	251 (G3/8") 252 (NPT3/8) 252 (NPT3/8) 068235 068234 068233 068232	
Our standard BSCs feature a dual-side wall negative pressure designals of fer factory-installed piping options on our premium units to confer factory-installed piping options on our premium units to confer factory-installed piping options on our premium units to confer factory-installed piping options on our premium units to confer factory-installed piping options on our premium units to confer factory-installed for work of the confer factor of the confer factory-installed for models: 51032711, 51032712, 51032713, 51032714 and included in models: 51032716, 51032717, 51032718, 51032719 available for USA country versions **Rear Wall Service Taps/Media Valves (supplies are connected Combustible Gas Tap for rear wall water Tap for rear wall water Tap for rear wall service Taps/Media Valves/Lead Throughs **Combustible Gas Tap for side wall water Tap for side wall **Won-combustible Gas Tap for side wall **Won-combustible Gas Tap for side wall **Won-combustible Gas Tap for side wall	onnect utilities	Option Option Standard Option Acc. Acc. Acc. Acc. Acc. Acc.		519012 519012 519012 50 50 50 50	251 (G3/8") 252 (NPT3/8) 252 (NPT3/8) 068235 068234 068233 068232 0046015 0045959 0044679	
Our standard BSCs feature a dual-side wall negative pressure designals of offer factory-installed piping options on our premium units to concentrate the conference of the con	onnect utilities	Option Option Standard Option Acc. Acc. Acc. Acc. Acc. Acc. Acc. Acc		51901 51901 519012 50 50 50 50 50	251 (G3/8") 251 (G3/8") 252 (NPT3/8) 252 (NPT3/8) 252 (NPT3/8) 252 (NPT3/8) 268235 268234 268233 268232 2646015 2645959 2644679 2644678	

Not all BSCs are manufactured to the same safety standards. Our design philosophy is grounded in compliance with the recognized worldwide safety standards, because your work cannot compromise on safety. Our biological safety cabinets are subjected to all the following certifications:



EN 12469

Solenoid Valve for Combustible Gas Tap

Our Class II biological safety cabinets are independently tested and certified to EN 12469 standard for Class II biological safety cabinets by TÜV Nord, the leading testing agency in Europe.

Solenoid Valve (Should be quoted with combustiblegas G3/8 connection



LNE

Our Class II biological safety cabinets are independently tested and certified to EN 12469 by LNE, the leading testing agency in France. Available end of 2018.

Acc.



NSF

50074905

Our Class II biological safety cabinets are independently tested and certified to NSF/ANSI 49, by NSF International, a leading testing agency in North America and recognized globally. Available end of 2018.





Pricing on any accessories shown can be found by keying the part number into the search box on our website.

The specifications listed in this brochure are subject to change by the manufacturer and therefore cannot be guaranteed to be correct. If there are aspects of the specification that must be guaranteed, please provide these to our sales team so that details can be confirmed.

www.wolflabs.co.uk

Tel: 01759 301142

Fax: 01759 301143

sales@wolflabs.co.uk

Please contact us if this literature doesn't answer all your questions.